NATIONAL REFORM COUNCIL



Reforms Governance and Monitoring Framework in UKRAINE

29 October 2015, #NECBangkok

Reforms.in.ua



Ukraine has a broad reform agenda and necessary tools to effectively drive it

>>>

>>>

5 Strategic Documents

- EU-Ukraine Association Agenda
- II Strategy 2020
- Coalition Agreement
- Ukraine-IMF Memorandum
- v 2015 Government Program Plan

>>> 18 Key Reforms

Anticorruption
Judiciary
Decentralization
Public Administration

Deregulation

Law Enforcement

National Security & Defence

Public Health

Taxation

Energy

Popularization Of Ukraine

Agriculture

Education

State Owned Enterprises

Financial Sector

Constitutional

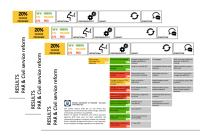
Electoral

Public Procurement

Reforms governance & coordination



Reforms Monitoring Framework





Coalition of governmental, civil society and international stakeholders joined efforts to develop the monitoring framework





Monitoring framework is essential NRC's tool to identify hurdles and optimize solutions

Mapping of commitments from 5 strategic documents



3 groups of indicators



I. Operational. Tasks performed according to plans, even without tangible results




II. Impact. Changes occurred




III. Perception. Reforms assessment and evaluation by experts and society

18 scorecards





Indicators are divided into three main groups to ensure complex evaluation



Operational indicators – to ensure that the work is performed according to the plan while the real results can not yet be seen. Operational indicators determined on a <u>annual basis</u> and measured on a <u>quarterly basis</u>.

Example: Whether a detailed work plan was drawn up, laws adopted, institutions established, etc.

Example: Changing the position of



Impact indicators – to understand how Ukraine has changed because of certain reforms. Object indicators determined <u>once</u> at the beginning of the reform and measured <u>annually</u>.

Ukraine in the global rankings: Rating Ease of Doing Business, the Global Competitiveness Index, etc. Deregulation reform: the number of canceled regulations among those to be canceled; number of liquidated regulatory bodies among those subject to liquidation, etc.



Perception indicators – to understand how society perceives success of the reforms. Perception indicators determined <u>once</u> at the beginning of the reform and measured on a <u>quarterly</u> basis (through sociological surveys) or <u>monthly</u> (through expert interviews).

Example: Evaluation obtained in the course of sociological research on a representative sample of citizens (eg, public confidence in the militia, the courts, the army; national pride of the country, etc.).



reduction of budget expenditure not published.

To build a transparent system of governance

Ensure professionalism and effectiveness of Civil Service

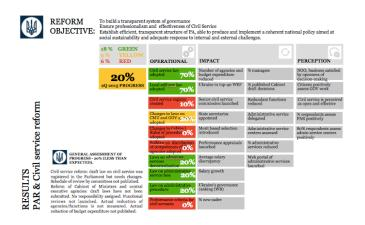
Establish efficient, transparent structure of PA, able to produce and implement a coherent national policy aimed at social sustainability and adequate response to internal and external challenges.

	coom castimasmi, and adequate response to meeting and entering characteristics.					
	18 % 9 % 6 %	GREEN YELLOW RED	OPERATIONAL	IMPACT	G	PERCEPTION
	2	20%	Civil service law adopted 70%	Number of agencies and budget expenditure reduced	% managers	NGO, business satisfied by openness of decision-making
		15 PROGRESS	Local self-gov law adopted 70%	Ukraine in top-40 WEF	% published Cabinet draft decisions	Citizens positively assess GOV work
			Civil service register created 10%	Senior civil service commission launched	Redundant functions reduced	Civil service is perceived as open and effective
			Changes to laws on CMU and GOV apply adopted	State secretaries appointed	Administrative service delegated	% respondents assess PAR positively
			Changes to Cabine t Rules of procedur % adopted	Merit based selection introduced	Administrative service centers assessed	80% respondents assess admin service centers positively
GENERAL ASSESSMENT OF PROGRESS - 20% (LESS THAN EXPECTED).			Sulblaw on distribution of competences of % agencies adopted	Performance appraisals /	% administrative services reduced	10
			Laws on administr. services decentralization 20%	Average salary discrepancy	Web portal of administrative services launched	IPIC
Civil service reform: draft law on civil service was registered in the Parliament but needs changes. Schedule of review by committees not published. Reform of Cabinet of Ministers and central executive agencies: draft laws have not been submitted. No responsibility assigned. Functional reviews not launched. Actual reduction of agencies/functions is not measured. Actual			Law on administrative service fees 20%		50	/
			Law on administrative procedure 20%	Ukraine's governance ranking (WB)		
			Performance criteria for civil servants 0%	% new cadre		



Scorecard answers 2 questions: What blocks us? How do we fix it?

I. Identify "the reds"



II. Debottleneck

The "REDS"

created

Civil service register

Changes to Cabinet

Rules of procedure

Law on distribution of

competences of GOV

Performance criteria i

agencies adopted

civil servants

	NRC discussion	Donors support	Public demand
or			

Statu





FINANCIAL

SECTOR

ENFORCEMENT

ANTICORRUPTI

LAW

UKRAINE'S

PROMOTION


CONSTITUTIONA



AGRICULTURE

ELECTION

LEGISLATION



EDUCATION

PUBLIC

PROCUREMENT

PUBLIC

MANAGEMENT

AT RISK



50 15)

S



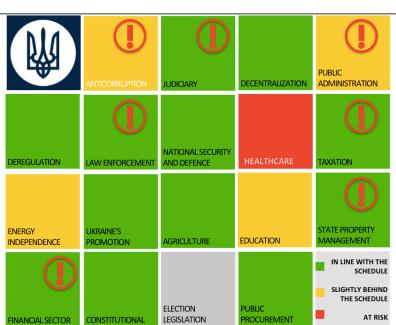
As of 3Q 2015 perception indicators were added and analyzed...

...to show that some of the government plans are either not ambitious enough or poorly communicated



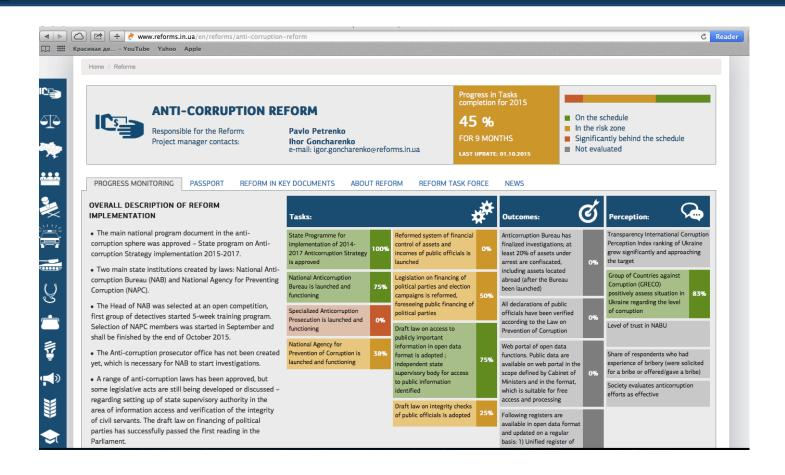
2/3 of respondents negatively perceived pace of reform (according to TNS Survey "Perception of Reforms Implementation in Society", September 2015)

Scorecard Development Status





WEB version of Scorecards available at reforms.in.ua



Thank you



NATIONAL REFORM COUNCIL